FUND UPDATE

Elevation Capital Managed Investment Schemes
Elevation Capital Global Shares Fund
Elevation Capital Management Limited
Fund update for the quarter ended 31 December 2020

The fund update was first made publicly available on 16 February 2021

1. WHAT IS THE PURPOSE OF THIS UPDATE?

This document tells you how the Elevation Capital Global Shares Fund ('Fund') has performed and what fees were charged. The document will help you to compare the Fund with other funds.

Elevation Capital Management Limited prepared this update in accordance with the Financial Markets Conduct Act 2013. This information is not audited and may be updated.

2. DESCRIPTION OF THIS FUND

The Fund mainly invests in the shares of listed companies, although it may invest in unlisted companies up to a total limit of 10% of Net Asset Value of the Fund. The companies we invest in may be based and operate anywhere in the world.

The principal objective of the Fund is to achieve positive absolute returns after fees and expenses, but before tax over the long term (that is a period of at least five years). The investment objectives and policy for the Fund are broadly drafted so as to provide us with the mandate to seek on behalf of investors' long-term income and capital growth by directly investing in equities on a global basis.

Total value of the fund:	\$19,229,063
The date the fund started:	9 December 2008

3. WHAT ARE THE RISKS OF INVESTING?

Risk indicator for the Elevation Capital Global Shares Fund:

FUND RISK INDICATOR



The risk indicator is rated from 1 (low) to 7 (high). The rating reflects how much the value of the fund's assets goes up and down. A higher risk generally means higher potential returns over time, but more ups and downs along the way.

To help you clarify your own attitude to risk, you can seek financial advice or work out your risk profile at www.sorted.org.nz/tools/investor-kickstarter. Note that even the lowest category does not mean a risk-free investment, and there are other risks that are not captured by this rating.

This risk indicator is not a guarantee of a fund's future performance. The risk indicator is based on the returns data for the five years to 31 December 2020. While risk indicators are usually relatively stable, they do shift time to time. The risk indicator will continue to be updated in future fund updates.

See the Product Disclosure Statement ('PDS') for more information about the risks associated with investing in this fund.

4. HOW HAS THE FUND PERFORMED?

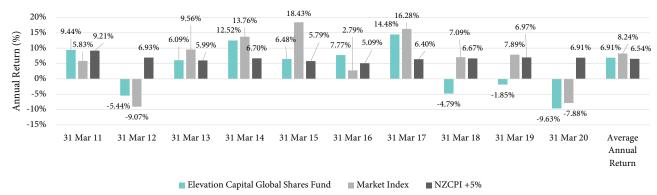
	Average over past 5 years	Past year
Annual return (after deductions for charges and tax)	+8.25%	+14.50%
Annual return (after deductions for charges but before tax)	+8.84%	+15.20%
Market index annual return (reflects no deduction for charges and tax)	+7.67%	-5.86%

We are required to disclose an appropriate market index as comparison. The Market Index is the MSCI ACWI Value Index (Gross Return) in NZD terms. This index became the Market Index for the Fund since 30 November 2017. The MSCI ACWI Value Index, is published by MSCI Inc. MSCI ACWI Value Index captures large and mid-capitalisation securities exhibiting overall value style characteristics across 23 developed and 27 emerging markets. You can find more information about the MSCI ACWI Value Index from: https://www.msci.com/equity-fact-sheet-search.

The Fund is also measured against New Zealand Consumers Price Index +5% per annum (NZCPI +5%) and this is also provided in the chart on Page 2.

For more information on the market index, please refer to the Statement of Investment Policy and Objectives for the Elevation Capital Global Shares Fund, which can be found at www.elevationcapital.co.nz/ or on the offer register at www. disclose-register.companiesoffice.govt.nz.

Annual Return Graph



This shows the return after fund charges and tax for each year ending 31 March for each of the last 10 years ending 31 March. The last bar shows the average annual return for the last 10 years up to 31 December 2020.

Important: This does not tell you how the fund will perform in the future.

Returns in this update are after tax at the highest prescribed investor rate (PIR) of tax for an individual New Zealand resident. Your tax may be lower.

5. WHAT FEES ARE INVESTORS CHARGED?

Investors in Elevation Capital Global Shares Fund are charged fund charges. In the year to 31 March 2020 these were:

	% of net asset value
Total fund charges	1.82%
which are made up of:	
Total management and administration charges	1.82%
including:	
Manager's basic fee	1.25%
Other management and administration charges	0.57%
Total performance-based fees *	0.00%
Other charges	0.00%

The fund charges are inclusive of GST. Investors are not currently charged individual action fees for specific actions or decisions (for example, for withdrawing from or switching funds). See the PDS for the Elevation Capital Global Shares Fund on the offer register at www.business.govt.nz/disclose for more information about those fees.

Example of how this applies to an investor

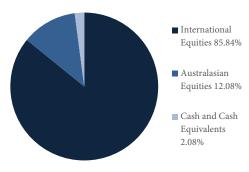
Small differences in fees and charges can have a big impact on your investment over the long term.

Sophia had \$10,000 in the fund at the start of the year and did not make any further contributions.

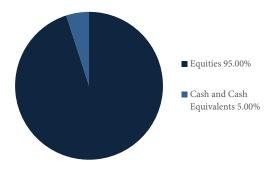
At the end of the year, Sophia incurred a profit after fund charges were deducted of 1,520 (that is 15.20% of the initial 10,000). Sophia also paid 0.00 in other charges. This gives Sophia a total profit after tax of 1,450 for the year.

6. WHAT DOES THE FUND INVEST IN?

This shows the types of assets that the Fund invests in:



Actual investment mix



Target investment mix **

The Fund has a mandate which means there is no target investment mix. However, in the chart above we have set out our expected investment mix for the quarter ending December 2020.



7. TOP 10 INVESTMENTS

No.	Name	% of Fund Net Assets	Туре	Country	Credit Rating (if applicable)
1	Rakon	3.71	Australasian equities New Zealand		-
2	ViacomCBS	3.63	International equities	United States	-
3	Cie Financiere Richemont	3.60	International equities Switzerland		-
4	Spotify	3.41	International equities Luxembourg		-
5	Zooplus	3.38	International equities Germany		-
6	Walt Disney	3.27	3.27 International equities		-
7	Essilor Luxottica	3.24 International equities		France	-
8	Farfetch	3.23	International equities United Kingdom		-
9	Alphabet	3.16	International equities	United States	-
10	Covetrus	3.11	International equities	United States	-

The top 10 investments make up 33.74% of the net asset value of the Fund.

Currency hedging ***

The Fund's foreign currency exposure is not hedged (i.e. 0% of the Fund's net asset value is hedged) although the Fund has the ability to hedge.

8. KEY PERSONNEL

Name	Current position	Time in current position	Previous of other position	Time in previous or other current position
Christopher Swasbrook	Portfolio Manager and Managing Director, Elevation Capital Management Limited	12 years and 0 months	Co-Head Institutional Equities, Goldman Sachs JB Were (NZ) Limited Partner, Goldman Sachs (Pty) Limited	9 years and 3 months

Further information

You can also obtain this information, the PDS for the Elevation Capital Global Shares Fund and some additional information from the offer register at: www.business.govt.nz/disclose.

Have any questions? If so, please visit www.elevationcapital.co.nz or phone 09-379-6493.

9. NOTES

- * There are no performance fees charged by the Fund.
- ** The target investment mix indicates what are expected to apply over the course of an economic cycle and should be considered as a general indication only. Elevation Capital Management Limited is an active manager and may at times deploy investment strategies that differ materially from the targets.
- *** The Manager has the ability to hedge foreign exchange exposures within the fund at its discretion. Since inception, the fund has never executed (or put in place) a foreign exchange contract for hedging purposes.