The Fund is a Portfolio Investment Entity (PIE) that seeks to provide investors with long-term capital growth and income by directly investing in equities on a global basis, while at the same time adhering to a "Margin of Safety" investment philosophy. The strategy of the Value Fund is to primarily invest in equity securities trading at a discount in relation to their net asset value, with low debt levels, and which have a consistent history of paying dividends and/or returning capital to shareholders.

KEY INFORMATION AS AT 28 FEBRUARY 2014

NZ\$1.3569

Application Price*: NZ\$ 1.3650 Redemption Price: NZ\$ 1.3569

Annual Distribution: 2.5 cents per unit (Paid 31/3/2013)

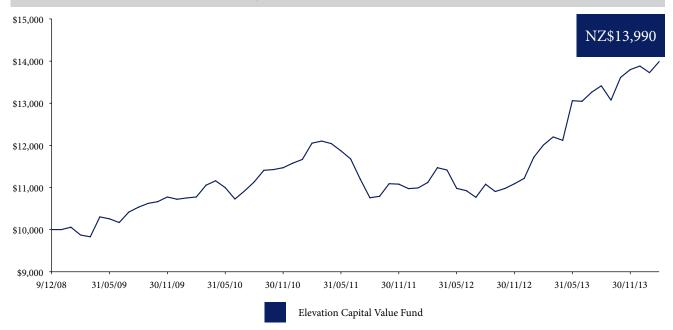
Annual Yield**: 1.83% Fund Size: NZ\$12.11M Domicile: New Zealand

Inception Date: 9th December 2008 FX Hedging: Nil (Unhedged)

Recommended Investment Timeframe: 5+ Years

*Buy Spread of 0.6% is paid to the Fund. **Annual Yield based on Application Price.

VALUE OF NZ\$ 10,000 INVESTED (INCLUDING DISTRIBUTIONS)



PERFORMANCE

Performance	1 Month	FYTD**	CYTD***	2 Years Annualised	3 Years Annualised	5 Years Annualised	Since Inception Cumulative
Value Fund NZ\$ (Net)	1.92%	14.67%	0.78%	12.17%	5.09%	7.22%	39.90%
Value Fund US\$* (Net)	5.89%	14.98%	2.89%	11.98%	9.06%	18.50%	106.48%

^{*} USD performance numbers are calculated using spot FX rates (at month end) and are provided for informational purposes only. The Fund does not have a USD unit price at this time. (FX Rate Source: MMC Limited - Fund Administrator)

All performance returns detailed above are calculated using exit price to exit price, net of taxes and ongoing fees, but excluding entry costs and any individual taxes. The returns include reinvestment of all distributions. The performance quoted represents past performance, which does not guarantee future results. The investment return and principal value of an investment in the Fund will fluctuate, so that an investor's units in the Fund, when redeemed, may be worth more or less than their original cost. Current performance may be lower or higher than the performance data quoted.

^{**} Financial year to date (FYTD) for year beginning - 1 April 2013

^{***} Calendar year to date (CYTD) for year beginning - 1 January 2014

TOP TEN HOLDINGS % of Portfolio Company Domicile % of Portfolio

Leucadia National Corporation

Ciments Français	:
Chesapeake	
G	

Domicile



3.07%

1 /	
Mondelez	
Helmeken	
vivendi	
VEALLS	*

	3.01%
	2.86%
	2.81%
* .	2.81%
	2.61%

KEY PORTFOLIO DATA

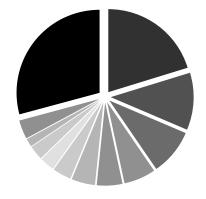
Portfolio Turnover 29.36%	Average Cash Balance* 30.77%	Gross Dividend 2.69% Yield**	Total Debt- to-Equity** 0.62x	Number of Holdings 38	Number of Countries
------------------------------	---------------------------------	------------------------------------	----------------------------------	--------------------------	------------------------

^{*} Source: Elevation Capital Management Limited based on monthly balances since inception

Company

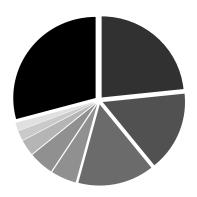
MOLSON Coors

PORTFOLIO BY COUNTRY



- ■United States 20.2%
- France 11.2%
- ■Canada 9.0%
- ■United Kingdom 6.2%
- ■Switzerland 5.0%
- New Zealand 4.6%
- Japan 3.6%
- Netherlands 2.9%
- Australia 2.8%
- Argentina 1.6%
- ■Other 3.7%
- ■Cash 29.2%

PORTFOLIO BY INDUSTRY



- ■Consumer Staples 23.3%
- ■Energy 15.9%
- ■Consumer Discretionary 15.0%
- Materials 5.09
- Financials 4.9%
- Telecommunication Services 3.1%
- Industrials 2.0%
- Health Care 1.6%
- ■Cash 29.2%

^{**} Source: Thomson Portfolio Analytics



FEES & EXPENSES

Management Fee*: 1.25%

Performance Fee: 20% of gains above Performance Fee Benchmark
Performance Fee Benchmark**: MSCI World Value (NZD) +2%
Performance Fee High-Water Mark***: NZ\$ 1.7855

Fund Administration Fee*: 0.17% p a (min. fees apply) / MMC Limited

Trustee Fee*: 0.10% p a (min. fees apply) / NZGT Custodial Fee*: 0.025% p a (min. fees apply) / Public Trust Entry Cost: 0.60% (Paid to Fund) Exit Cost: Nil

All Fees charged by Elevation Capital Management Limited, the Trustee and the Fund Administrator are detailed in the Investment Statement, Prospectus and Establishment Deed. All of which are available at www.elevationcapital.co.nz or on request free of charge from the Manager.

MANAGEMENT FEE SCALE —

NAV of the Fund (NZ\$) Management Fee (% pa of the Net Asset Value of the Fund)	<\$25m 1.25%	\$25m - \$30m 1.20%	\$30m - \$35m 1.15%	\$35m - \$40m 1.10%	\$40m - \$45m 1.05%	\$45m - \$50m 1.00%	>\$50m 0.95%		
TOTAL EXPENSE RATIO									
Year Ending - 31 March		2013	2012	. 2	2011	2010	2009		
TER % (Perfomance Fees included)		1.97%	1.899	6 2	.55%	2.40%	1.07%		
TER % (Perfomance Fees not include	ded)	1.97%	1.899	6 2	.55%	2.01%	1.07%		
Average Funds Under Management	:	NZ\$ 14,583,47	74 NZ\$ 11,8	18561 NZ\$ 3	3,361,438	NZ\$ 926,313	NZ\$ 514,992		

Total Expense Ratio Definition: Total Expense Ratio (TER) expresses the expense ratio for a sub-fund or a type of share against the average NAV (of the sub-fund or unit respectively) over a given period in the past. The TER should reflect the past record, and should not be an estimate for the present or future. In other words, the TER is the annual percentage reduction in investor returns that would result from operating costs if markets were to remain flat and the fund's portfolio were to be held and not traded during a period.

ADDITIONAL INFORMATION

Distribution Policy: Annually at Manager's discretion Minimum Initial Investment: NZ\$ 5,000

Minimum Regular Contribution: NZ\$ 100 (Monthly / Quarterly / Annually)

Redemption: Monthly (with 30 days notice in writing)

Trustee: NZGT Administrator: MMC Limited Custodian: Public Trust

Auditor: KPMG

RISK DISCLOSURE STATEMENT

Elevation Capital Management Limited is a Registered Financial Service Provider in New Zealand in accordance with the Financial Service Providers (Registration and Disputes Resolution) Act 2008 -- FSP # 9601. Elevation Capital Management Limited does not provide personalised investment advisory services to the public. Nothing herein should be construed as a general advertisement of investment advisory services or a solicitation of prospective clients for investment advisory services. The information herein is intended solely to provide certain background information about the Elevation Capital Value Fund. The information contained in this report has been prepared solely for informational purposes. It is not an offer to buy or sell or a solicitation of an offer to buy or sell units in the Elevation Capital Value Fund, a recommendation of any security or to participate in any trading strategy. If any offer of units in the Elevation Capital Value Fund is made, it shall be pursuant to a definitive Investment Statement and Prospectus prepared by or on behalf of the Elevation Capital Value Fund. Any decision to invest in the Elevation Capital Value Fund should be made only after reviewing the definitive Investment Statement and Prospectus (available free of charge at www.elevationcapital.co.nz. or by contacting Elevation Capital Management Limited, PO Box 911145, Victoria Street West, Auckland 1142, New Zealand), conducting such investigations as the investor deems necessary and consulting the investor's own investment, legal and tax advisors in order to make an independent determination of the suitability and consequences of an investment in the Elevation Capital Value Fund. International investments involve special risks, including currency fluctuations, lower liquidity, different accounting methods, economic and political systems. These risks are typically greater in emerging markets. The Elevation Capital Value Fund may invest a significant portion of its assets in the stocks of small and medium-sized companies,

^{*} GST will be charged at 15% on 10% of the Management Fee, 10% of the Performance Fee, 75% of the Trustee Fee, and 100% of the Fund Administration and Custodial Fees.

^{**} MSCI World Value (NZD) Price Index Bloomberg Code = MVUDWI

^{***} The high-water mark unit price is the unit price that Elevation Capital Management Limited is required to exceed before receiving a performance fee. The high-water mark is currently well above the performance fee benchmark because prior to the fund merger with the former Elevation Capital Multi Strategy Fund (which occurred 30 September 2011), the Elevation Capital Value Fund had a performance fee of NZ CPI + 5% per annum. At the time of the fund merger the Manager sought Unitholder approval to change the performance fee benchmark to an equity market benchmark (MSCI World Value Index + 2% per annum) but the Manager did not request a reset of the previous high-water mark.