Month End Summary - 30 September 2009

"Independent Thinking - Disciplined Investing"

Description and Investment Strategy

The Value Fund is an investment fund which enables investors who are seeking long-term capital growth to invest in equities on a global basis, while at the same time adhering to a "Margin of Safety" investment philosophy. The strategy of the Value Fund is to primarily acquire stocks trading at a discount in relation to their net asset value, with low debt levels, and which have a history of paying dividends. Elevation Capital implements this approach by initially screening for stocks based on the following conservative value investment criteria:



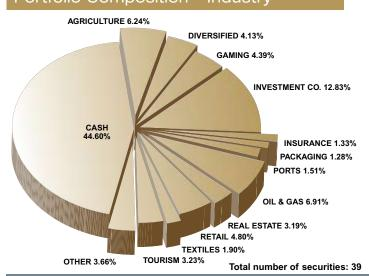
Elevation Capital then conducts a bottom-up qualitative overlay to:

- Identify hidden assets on the balance sheet [e.g. real estate or investment assets at historic cost]
- Review debt profile and contingent liabilities
- Discount intangibles / goodwill where appropriate
- Attempt to avoid poor management, whose interests are not aligned with shareholders

Elevation Capital's bottom-up, proprietary research tends to lead the Fund to investment opportunities in medium and smaller capitalization companies in out of favour or overlooked industries / sectors. The Fund invests long only and is indifferent to index compositions. Given our strict value discipline the Fund may hold a portion of assets in cash during periods when attractive investments cannot be found.

Please see separate risk disclosure statement on the next page for further important information.

Portfolio Composition - Industry



Current Unit Price / Key Information		
CURRENT UNIT PRICE	NZ\$ 1.0624	
Buy Price	NZ\$ 1.0688	
Exit Price	NZ\$ 1.0624	
Number of Holdings	39	
Number of Countries	12	
FX Hedges	Nil	
Fund Size	NZ\$ 1.05mln	
Unlisted Investments / OTC*	2.54% [NZ] / 2.60% [US]	
Fund Manager	Christopher Swasbrook	
Inception Date	09 December 2008	
Unit Pricing / Update	Monthly	
Investor Letters	Quarterly	
Investment Horizon	5 years+	
Benchmark	NZ CPI +5.00%	
Management Fee	0.95%	
Performance Fee	20% of gains above benchmark	

High-Water Mark

* OTC = Over-The-Counter Buy Spread of 0.6% is paid to the Fund. Exit Price is before Break Fees payable to the Manager. The Break Fees are detailed in the Investment Statement, Prospectus and Establishment Deed. All of which are available at www.elevationcapital.co.nz or on request from the Manager

Yes

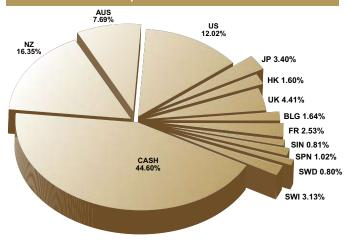
Portfolio Investment Returns

	VALUE FUND (+/- %) [NET]	BENCHMARK NZ CPI +5% [GROSS]
September - 2009	+0.87%	+0.59%
Quarter	+4.47%	+1.84%
FinancialYTD	+8.08%	+3.37%
2009	+6.24%	+4.14%
Since Inception	+6.24%	+4.81%

Performance returns are calculated using exit price to exit price, net of taxes and ongoing fees, but excluding entry costs and break fees and any individual taxes. The performance quoted represents past performance, which does not guarantee future results.

The investment return and principal value of an investment in the Fund will fluctuate, so that an investor's units

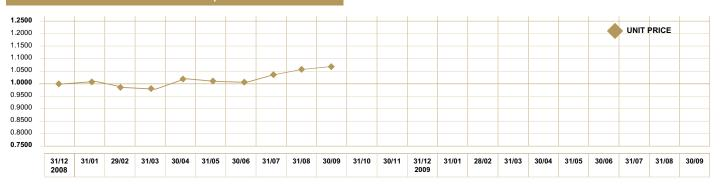
Portfolio Composition - Market



Total number of securities: 39

"Independent Thinking - Disciplined Investing"

Fund NAV - Since Inception



Other Information

Fund Domicile	New Zealand
Investable Asset Classes	Global Equities & NZD Cash
Leverage	Nil
Short Selling	Nil
Max Position Size	2.50%
Trustee	NZGT - New Zealand Guardian Trust
Auditors / Tax	KPMG
Fund Administrators	MMc Limited
Custodian	ASB Nominees Limited
Entry Cost	0.60% ("buy spread" to cover the Fund's transaction costs)
Exit Cost / Break Fee	5.00% (if investor exits within 12 months)
	3.50% (if investor exits after 12 but before 24 months)
	2.00% (if investor exits after 24 but before 36 months)
	Nil (if investor exits after 36 months)
Trustee Fee*	0.10% pa of the Net Asset Value of the Fund (min. fees apply)
Fund Administration Fee*	0.225% pa of the Net Asset Value of the Fund (min. fees apply)
Distribution Policy	Nil – the manager reserves the right to change the distribution policy
Minimum Initial Investment	NZ\$ 5,000
Minimum Regular Contribution	NZ\$ 100
Regular Contribution Plan	Monthly, Quarterly, Annually
Redemption	Monthly (with 30 days' notice in writing)

^{*}GST will be charged at 12.5% on 10% of the Management Fee, 10% of the Performance Fee, 75% of the Trustee Fee, and 100% of the Fund Administration Fee.

Risk Disclosure Statement

The information contained in this report has been prepared solely for informational purposes. It is not an offer to buy or sell or a solicitation of an offer to buy or sell units in the Elevation Capital Value Fund or to participate in any trading strategy. If any offer of units in the Elevation Capital Value Fund is made, it shall be pursuant to a definitive Investment Statement and Prospectus prepared by or on behalf of the Elevation Capital Value Fund which will supersede this information in its entirety.

Any decision to invest in the Elevation Capital Value Fund should be made only after reviewing the definitive Investment Statement and Prospectus (available at www.elevationcapital.co.nz or by contacting Elevation Capital Management Limited, PO Box 911145, Victoria Street West, Auckland 1142, New Zealand), conducting such investigations as the investor deems necessary and consulting the investor's own investment, legal and tax advisors in order to make an independent determination of the suitability and consequences of an investment in the Fund.

All performance data, portfolio composition data and risk targets contained in this report are subject to revision by the Manager and are provided solely as a guide to current expectations. There can be no assurance that the Fund will achieve any targets or that there will be any return on or of capital.

Historical returns are not predictive of future results.

International investments involve special risks, including currency fluctuations, lower liquidity, different accounting methods, economic and political systems. These risks are typically greater in emerging markets. The Fund may invest a significant portion of its assets in the stocks of small and medium-sized companies, which tend to be more volatile and less liquid than those of large companies, may have underperformed the stocks of larger companies during some periods and tend to have a shorter history of operations than larger companies.

Value stocks may underperform other asset types during a given period.